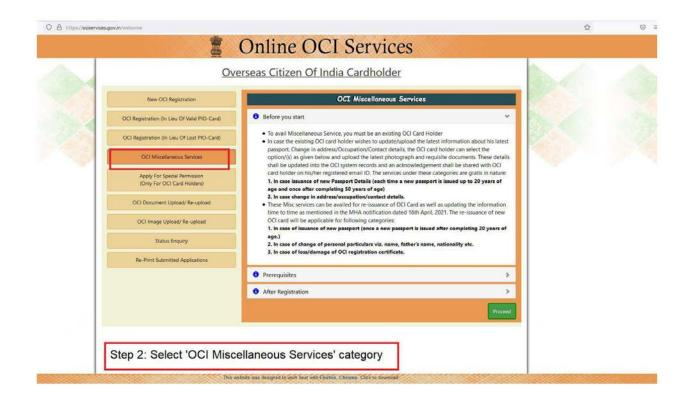
When to Update/Reissue OCI

Age/Category	Re-issuance clarification	OCI card holders can travel with following documents
Infant to completion of 20 Years	Reissuance of OCI is NOT required; Only new passport details and new photo has to be updated/uploaded on the OCI Portal each time a new passport is issued.	 Original OCI Card New Passport
After completion of 20 Years	Re-issuance of OCI card is required once on acquiring a new passport.	Original OCI CardNew Passport
50 Years & Above	Reissuance of OCI is NOT required; Only new passport details and new photo has to be updated/uploaded on the OCI Portal once after acquiring a new passport after turning 50.	 Original OCI Card New Passport

Step by Step process for updating of new passport details






Select One Of The Following Options As Per Your Requirement	
Fill New Miscellaneous Application et Complete Partially-Filled Miscellaneous Application Please Click here to start Fresh Miscellaneous Application	
Red: To Main Mer	

	OCI Miscellaneo	ous Services	
Provide Required Information To Proceed			
Passport Number *			
(as in OCI card)			
	elds as recorded in the OCI registration Card / U-Visa		
U-Visa No #			
File No #			
# Fill-up any one of the following two field	lds as recorded in the OCI registration Card / U-Visa		
Date Of Birth *			
Mother's Name *			
			Proce
		_	
Step 4: Provid	de details of your OCI card		

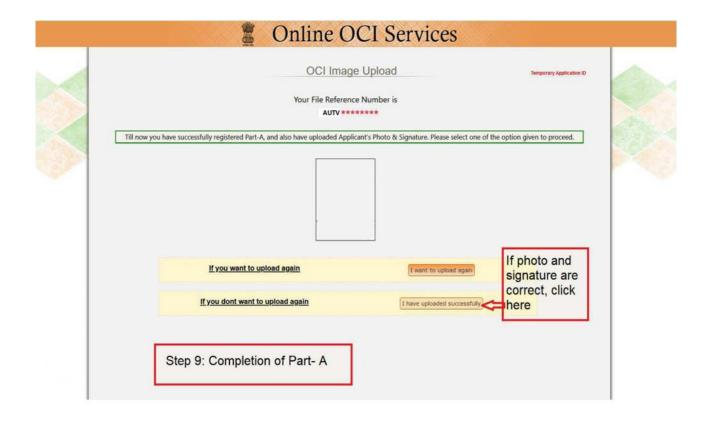
d 17		
Applicant Details		
Applicant Name :	OCI Number :	
Applicant Date of Birth :	Issue Date :	
Passport Number : Applicant Mail-id	Nationality :	
Applicant Mail-id		
Services for re-issuance of OCI Card (Charge	eable) Rhow More	
Charge of Personal Particulars O Loss / Damage of OCI Certificate / Visa		
Services for updation of information in OCI re	rcords (Gratis Service) Know More	
Passport Particulars Updation Address / Occupation Updation		
		Next
Step 5: Select undation	n category (any one)	
	,	

		ID 210727193859584
Services Selected	Passport Particulars Updation	
Request to be referred to *	AUSTRIA	
Referred to mission/FRRO *	VIENNA	
Passport Details		
Enter latest Passport Number on which OCI(U-Visa) transferred *		
Issue Place *		
Issue Date *		
Address and Occupation Details Reason for Availing the Service *		
	A	
	Submit	
	submit e details of new passport	

Online OCI Services



pland applicant's photo rsa No file selected.		To upload applicants signature Browce No file sciected.		
	Picies		Preview	
http://carlon.clice.Hars			Upload	
			Û	
			Click upload images are	d once selected



	OCI-Registration Confirmation	Temporary Applicatio ID 210727193859584
	Your File Reference Number is AUTV03C29U21	
Till now you	have successfully registered Part-A, and have also uploaded Applicant's Photo 8	k Signature.
Applicant Name	File Reference Number	
1	Document List	
Step 10: P	Proceed to Part -B	

OCI Registration	Part-B		
Other Details of Appli Temporary File Number 21072 Your Services Selected is : Passport Pa	7193 ******		
Citizenship Details			1
Have you/any member of your family applied for Overseas Citizen of India registration earlier? * If YES give details:	() Yes	⊙ No	
Have you surrendered/got your previous Overseas Citizen of India card cancelled? * If YES, Please mention number and date of issue of previous Overseas Citizen of India card	() Yes	(i) No	
Whether holding dual nationality? *	⊖ Yes	⊚ No	
If YES, mention country and passport details.			
Have you sought asylum (political or otherwise) in any country before applying for citizenship? *	⊖ Yes	• No	
If YES please give full particulars/details			
Whether the applicant had ever been a otizen of Pakistan or Bangladesh at any time? *	⊖ Yes	No	
If YES, give specific details			
Have you ever been convicted by Court of Law of any country? *	() Yes	⊙ No	
If YES. please give full particulars / details			
Have you ever been refused entry / deported by any country including India? *	() Yes	(e) No	
If YES, please give full particulars / details		11: Scroll down an	

OCI Miscellane	eous Services
Your File Refere	ence Number is
Your Service Passport Partie	
Till now you have been successfully completed Online Part A, ar You are requested to upload appropriate documents	사람 가지 않는 것 같은 것 같
To upload supporting documents (Mandatory)	Upload Documents
To Exit	Exit
Step 12: Upload passport copy	





		Online OCI Docu	ment Upload		
	Welcome to	Document-Upload Section of	Online Passport Par	ticulars Updation	
	Applicant Name XYZ	File-Number AUTV******			
Document Upload				111111 <u>111</u>	0//////////////////////////////////////
elect a Do	ent Upload				*
Instructio	Applicant Name	Document To be Up	oaded		444
* Photo p	Applicant Marine	CURRENT PASSPOR			
(1)) -					000
	Points For Upload				111
	Max Size allowed for a document-file is 1000 Document-file should be in PDF format.	(8.			1999
3.1	Vo attachments of required documents or wr	ong/blank attachments would make the ap	plication invalid.	Select file and	

	ne OCI Document Upload	Indation	1
Applicant Name	File-Number		
locument Upload			and the
CURRENT PASSPORT	Uploaded	Re-Upload	1821
lect a Document Type to upload Select Document.	~	Upload	
ploading of current passport for anivardh arunkrishnan has successfully completed Click Submit	Final Submit		

	Welcome to Document-	Upload Section of Online Passport Particula	ars Updation
Applicant Na	me	File-Number	
ocument Upload			
CURREN	NT PASSPORT	Uploaded	Re-Upload
ect a Document Type to upload	Select Document	~	Upload
Your application bearing	ng MHA file no. ******* for upl	loading of documents in connection with OCI Card	no. ******has been submitted successfully.

You will receive the email confirmation , if you don't receive any confirmation mail, you can also check status at https://ociservices.gov.in/statusEnquiry